

# SUBMERSIBLE PUMP HYDROPONIC FLOW SYSTEM



### WELCOME

Thank you for choosing AC Infinity. We are committed to product quality and friendly customer service. If you have any questions or suggestions, please don't hesitate to contact us. Visit www.acinfinity.com and click contact for our contact information.

EMAIL support@acinfinity.com WEB www.acinfinity.com LOCATION Los Angeles, CA

### MANUAL CODE WP2109X1

### PRODUCT

WATERPUMP 8W 500L/H WATERPUMP 18W 800L/H WATERPUMP 20W 1500L/H WATERPUMP 36W 3000L/H

### MODEL

AC-WPA1 AC-WPA3 AC-WPA5 AC-WPA7

### **UPC-A**

819137021976 819137021983 819137022003 819137021990

### **MANUAL INDEX**

Manual Index	Page 5
Product Contents	Page 6
Key Features	Page 7
Installation	Page 8
Maintenance	Page 10
Other AC Infinity Products	Page 12
Warranty	Page 13

### **PRODUCT CONTENTS**

		SMALL NOZZLE	MEDIUM NOZZLE	LARGE NOZZLE
SUBMERSIBLE WATER PUMP (X1)	WATERPUMP 8W 500L/H	x1	x1	N/A
	WATERPUMP 18W 800L/H	x1	N/A	N/A
	WATERPUMP 20W 1500L/H	x1	x1	N/A
	WATERPUMP 36W 3000L/H	x1	x1	x1

### **KEY FEATURES**

### **VERSATILE DESIGN**

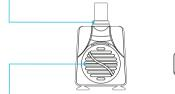
Interchangeable outlet nozzles included to support a variety of tubing sizes.

### **DEEP WATER DELIVERY**

10 ft. maximum lift height, using the small nozzle, to spout water from lower depths.

### **GREATER VOLUME**

Pumps up to 800 GPH, using the large nozzle, to spout larger amounts of water.



### **FLOW CONTROL**

Turn dial widens or closes the opening to adjust water flow and pressure for many applications.

### EASY TO CLEAN

Quickly detach the impeller and panels to easily wash off debris and build-up.

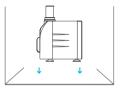
### OMNIDIRECTIONAL

Removable suction cup feet tightly secures the unit on flat surfaces and in any orientation.

### **INSTALLATION**

#### STEP 1

Determine your desired water pump position.



#### STEP 2

Place the water pump submerged in your tank and flat on your surface.

Wiggle the water pump to make sure its suction cup feet tightly secures it.



### **INSTALLATION**

#### STEP 3

Plug the water pump's power cord into a wall outlet.

Make sure the cord is set below your outlet to prevent water from running down into the electrical socket.



#### SWAPPING NOZZLES

Twist to remove the nozzle from the water pump body.

Twist your replacement nozzle into the water pump to complete the swap.



### MAINTENANCE

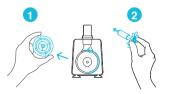
#### STEP 1

Separate the dial casing from the water pump body.



#### **STEP 2**

Rotate the round plate counterclockwise and pull to remove it. Pull the impeller blade out from the water pump body.



### MAINTENANCE

### STEP 3

Run water or your preferred solvent over the removed components. Dry them with a paper towel.



#### STEP 4

Replace the impeller, round plate, and dial casing in the reverse order you removed them to reassemble the water pump.



## **AC INFINITY PRODUCTS**

#### Advance Grow Tents

The CLOUDLAB series is a line of grow tents designed to create ideal growing conditions and facilitate indoor plant cultivation year-round. Features 2000D thick oxford canvas lined with inner diamond patterned mylar that maximizes grow light luminosity, and a reinforced frame with 150 lb. weight capacity. Includes a mounting plate to install your AC Infinity controller onto.

#### **Fabric Pots**

A set of gardening grow bags designed to create wider root networks and improve plant growth by air pruning roots while draining excess water. Features industry leading 500G thick nonwoven fabric sewn with metal rings to enable air-suspended hanging or twist tie passthrough for low stress plant training.

### **Net Cups**

12

A set of long lasting, reusable net cups designed to promote stronger root structures and even drainage to achieve greater water and nutrient absorption. Features wide lips and durable netting that can withstand use with many soil-based and hydroponic media such as expanded clay pebbles, lava rocks, pumice, and rock wool.







## WARRANTY

This warranty program is our commitment to you, the product sold by AC Infinity will be free from defects in manufacturing for a period of two years from the date of purchase. If a product is found to have a defect in material or workmanship, we will take the appropriate actions defined in this warranty to resolve any issues.

The warranty program applies to any order, purchase, receipt, or use of any products sold by AC Infinity or our authorized dealerships. The program covers products that have become defective, malfunctioned, or expressively if the product becomes unusable. The warranty program goes into effect on the date of purchase. The program will expire two years from the date of purchase. If your product becomes defective during that period, AC Infinity will replace your product with a new one or issue you a full refund.

The warranty program does not cover abuse or misuse. This includes physical damage, submersion of the product in water, incorrect Installation such as wrong voltage input, and misuse for any reason other than intended purposes. AC Infinity is not responsible for consequential loss or incidental damages of any nature caused by the product. We will not warrant damage from normal wear such as scratches and dings.

For more information about our dealers and distributors, please contact our customer service at support@acinfinity.com or (626) 923-6399 Monday to Friday (9:00 am to 5:00 pm PST).



If you run into any issues with this product, contact us and we'll happily issue a replacement or a full refund!

### **COPYRIGHT © 2021 AC INFINITY INC. ALL RIGHTS RESERVED**

No part of the materials including graphics or logos available in this booklet may be copied, photocopied, reproduced, translated or reduced to any electronic medium or machine readable form, in whole or in part, without specific permission from AC Infinity Inc.

# www.acinfinity.com